Proximity Inductive Sensors - Ecolab certified Standard and Extended Range, Stainless Steel Housing Types ICS, IP69K, M18





- · Sensing distance: 5 to 12 mm
- Flush or non-flush mountable
- Long body version
- Rated operational voltage (U_b): 10 36 VDC
- Output: DC 200 mA, NPN or PNP
- Normally open or normally closed
- 4 x 90° LED indication for output ON, short-circuit and overload
- · Protection: reverse polarity, short circuit, transients
- M12 plug version
- According to IEC 60947-5-2
- High-pressure washdown resistant
- Ecolab certified, FDA-certified plastic
- . Laser engraved on the housing, permanently legible
- Extended temperature range: -40°C...+80°C
- CSA certified for Hazardous Locations









Product Description

A family of inductive proximity switches in stainless steel (AISI 316L) ideal for food and beverage applications where sensors are exposed to high pressure and high temperature cleaning processes.

They are fully sealed and resistant to all common acid and alkaline cleaning agents and disinfectants (Ecolab certified). IP68 and IP69K-rated products. Output is open collector NPN or PNP transistors.

Ordering Key ICS 191 EOS NOM 1 - ER

0 00

<u> </u>	. IC3 8LFU3NOM -FB
Туре	
Housing style	
Housing material	
Housing size	
Housing length ———	
Detection principle	

Sensing distance -Output type Output configuration Connection -

Washdown series

Type Selection

Connection	Body style	Rated operating distance S _n	Ordering no. NPN, Normally open	Ordering no. PNP, Normally open	Ordering no. NPN, Normally closed	Ordering no. PNP, Normally closed
Standard	range					
Plug Plug	Long Long	5 mm ¹⁾ 8 mm ²⁾	ICS18LF05N0M1-FB ICS18LN08N0M1-FB	ICS18LF05P0M1-FB ICS18LN08P0M1-FB	ICS18LF05NCM1-FB ICS18LN08NCM1-FB	ICS18LF05PCM1-FB ICS18LN08PCM1-FB
Extended range						
Plug Plug	Long Long	8 mm ¹⁾ 12 mm ²⁾	ICS18LF08N0M1-FB ICS18LN12N0M1-FB	ICS18LF08P0M1-FB ICS18LN12P0M1-FB	ICS18LF08NCM1-FB ICS18LN12NCM1-FB	ICS18LF08PCM1-FB ICS18LN12PCM1-FB

¹⁾ For flush mounting in metal

Specifications

Rated operational voltage (U _b)	10 to 36 VDC (ripple incl.)
Ripple	≤ 10%
Output current (I _e)	≤ 200 mA @ 50°C (≤ 150 mA @ 50-80°C)
OFF-state current (I _r)	≤ 10 µA
No load supply current (I _o)	≤ 15 mA
Voltage drop (U _d)	Max. 2 VDC @ 200 mA
Protection	Reverse polarity, short-circuit, transients
Voltage transient	1 kV/0.5 J
Power ON delay (t _v)	≤ 20 ms
Operating frequency (f)	≤ 1500 Hz

Indication for output ON NO version NC version	Activated LED, yellow (4x90°) Target present Target not present
Indication for short circuit/ overload	LED blinking (f = 2 Hz)
Assured operating sensing distance (S _a)	$0 \le S_a \le 0.81 \times S_n$
Effective operating distance (S _r)	$0.9 \times S_n \le S_r \le 1.1 \times S_n$
Usable operating distance (S _u)	$0.9 \ x \ S_r \le S_u \le 1.1 \ x \ S_r$
Repeat accuracy (R)	≤ 5%
Differential travel (H) (Hysteresis)	1 to 20% of sensing dist.

²⁾ For non-flush mounting in metal

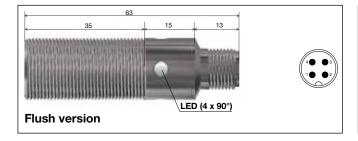


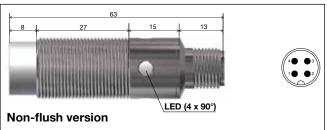
Specifications (cont.)

_		
Ambient temperature Operating	-40° to +80°C (-40° to +176°F) short exposure (15') to 100°C during cleaning	Approvals Note: The terminal of
Storage	process -40° to +80°C (-40° to +176°F)	(versionM1) was i
Shock and vibration	IEC 60947-5-2/7.4	evaluated. The suita
Housing material Body Front	Stainless steel (AISI 316L) Grey PPS - FDA-certified	be determined in the application.
Connection Plug	M12 x 1	
Degree of protection	IP67, IP68 (1 m, 7 days), IP69K	EMC protection IEC 61000-4-2 (ES
Weight (cable/nuts included)	Max. 70 g	IEO 01000 1 0
Dimensions	See diagrams below	IEC 61000-4-3 IEC 61000-4-4
Tightening torque	25 Nm	IEC 61000-4-4 IEC 61000-4-6 IEC 61000-4-8
		MTTFd

Approvals	c UL us	(UL508)
Note: The terminal connector (versionM1) was not evaluated. The suitability of the terminal connector should be determined in the end-use application.		As Process Control Equipment for Hazardous Locations Class I, Division 2, Groups A, B, C and D T5, Enclosure Type 4. Ambient temperature Ta: -25° to +60°C CCC is not required for products with a maximum operating voltage of ≤ 36 V
EMC protection		According to IEC 60947-5-2
IEC 61000-4-2 (E	ESD)	8 KV air discharge,
IEC 61000-4-3 IEC 61000-4-4 IEC 61000-4-6 IEC 61000-4-8		4 KV contact discharge 3 V/m 2 kV 3 V 30 A/m
MTTF _d		850 years @ 50°C (122°F)

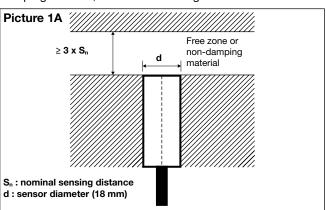
Dimensions (mm)



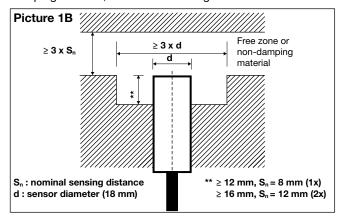


Installation

Flush mountable proximity switches, when installed in damping material, must be according to Picture 1A.



Non-flush mountable proximity switches, when installed in damping material, must be according to Picture 1B.

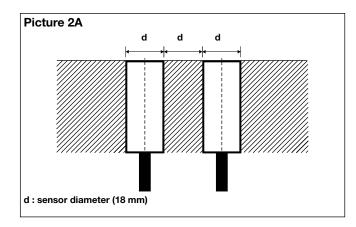


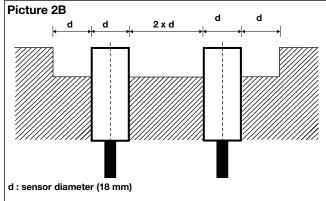


Installation (cont.)

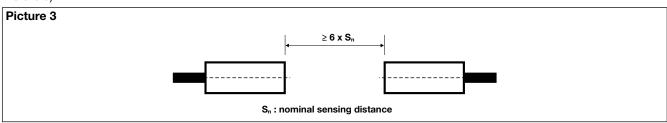
Flush mountable proximity switches, when installed together in damping material, must be according to Picture 2A.

Non-flush mountable proximity switches, when installed together in damping material, must be according to Picture 2B.

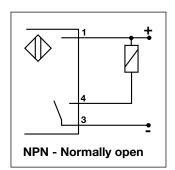


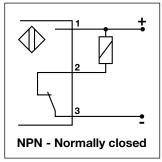


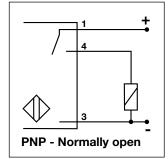
For sensors installed opposite each other, a minimum space of $6 \times S_n$ (the nominal sensing distance) must be observed (See Picture 3).

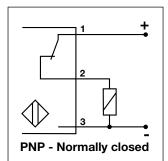


Wiring Diagram







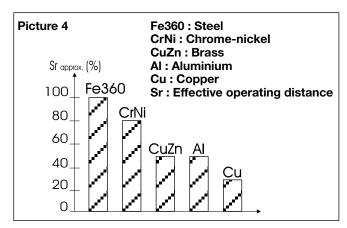




Reduction Factors

The rated operating distance is reduced by the use of metals and alloys other than Fe360.

The most important reduction factors for inductive proximity sensors are shown in Picture 4.



IP69K Connector Cables

4-wire angled connector, 2 m cable	CONB14NF-A2W
4-wire angled connector, 5 m cable	CONB14NF-A5W
4-wire straight connector, 2 m cable	CONB14NF-S2W
4-wire straight connector, 5 m cable For any additional information or different options, please refer to the "General Accessories"	CONB14NF-S5W
datasheets.	

Delivery Contents

- Inductive proximity switch ICS
- 2 nuts stainless steel
- Packaging: plastic bag